



# **ALCM-UT** Coriolis Mass Flowmeter **Model ALCM Series**

### **GENERAL**

SMARTMEASUREMENT's ALCM-UT uses two tubes formed into a U-shaped geometry in a parallel arrangement which are vibrated at their resonant frequency by coils. Any mass flow passing through the tubes will generate Coriolis forces, which appear whenever a mass moves radially in a rotating system. These forces have opposite effects on the inlet and outlet side, deforming each tube by a minor amount. The excursion of the pipes is detected by sensors located at the meter inlet and outlet and is measured as a time delay, or phase shift. The phase shift between the inlet and outlet of both tubes is directly proportional to the mass flow rate. The resonant frequency of the tubes changes in proportion to the density of the fluid media. This effect allows for the measurement of media density. Using only one sensor, both density and temperature measurements may be performed as the extent of deformation of the pipes is temperature- dependent. Therefore, the temperature is measured for compensation purposes. Using only one instrument, values including mass flow, density, and temperature may be measured. The ALCM's microprocessor-based circuitry also allows for calculated values such as volumetric flow, % concentration, and % water-cut to be determined.



#### **FEATURES**

- Suitable for aggressive and contaminated media
- Measurement of mass flow, density, temperature and volume flow
- Measurement & display of % water cut for oil/water mixtures
- High rotation frequency and well-balanced measuring tubes
- Excellent purging and sterilization qualities due to a construction free of dead spots
- Operation up to +300°C
- Individual 8-point-calibration including report
- EX protection (optional)
- PT100 temperature sensor Included

# No Flow

Movement to the inside





Movement to the outside



Movement to the outside

# **SPECIFICATIONS**

2,866~5.5 million Lb/hr Flow Range: (1,300~1.5 million kg/hr) \*\*

1½"~10" (40-250 mm)\*\* Line Sizes:

Flanged (ANSI, DIN, Tri-Clamp®) **Process Connections:** 

Tube geometry:

Accuracy: ±0.5% of reading (std), 0.2% or 0.15% (opt)

Repeatability: ±0.075% of reading Frequency: 10-2000 Hz

Display: Color Graphic OLED

Eng. Units (mass): kg, lb, ton °C, °F Eng. Units (Temp):

Eng. Units: (Vol.) m3, Liter, US Gallon, Imperial Gallon, Mil-

lion Gallon

0.1% full-scale Zero Stability:

Zero Drift (%FS / °C): 0.005

-58~662°F (-50~350°C) **Process Temperature:** 

**Ambient Temperature:** -5~312°F (-20~55°C) Max Working Pressure: 360 psig (2.5MPa) std,

930 psig optional SS per DIN1.4571 Measuring Tube Mat'l: (AISI 316Ti) standard

Housing Material: SS #304

Power Supply: 24 VDC, ± 20%; 86~260VAC, 50~60Hz

**Power Consumption:** Less than 6W

Outputs: 4-20 mA, 0-10 kHz pulse, RS485

Density Meas. Range: 0.2~2.0 g/cc **Density Accuracy:** ±0.001 g/cc 0-100% Water Cut Meas.Range:

±0.1% of range Water Cut Accuracy: Temperature Accuracy: up to ±1°C

UL/CUL/CSA, Class 1, Div I & II Approvals:



\*\*12", DN300 Available, Please contact factory

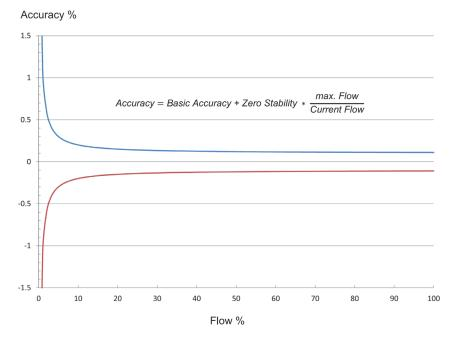
**REV 1019** 

**SmartMeasurement** Tel: +1 414 299 3896 | Fax: +1 414 433 1606

# ALCM-UT Coriolis Mass Flowmeter Model ALCM Series

METER SIZE INCHES (MM)	FLOW RANGE LB/HR (KG/HR) ( 0.2% & 0.5% ACCURACY)	FLOW RANGE LB/HR (KG/HR) (0.15% ACCURACY)	STABILITY OF ZERO POINT LB./HR. (KG/HR.)
1½" (40)	2,866~70,547 (1,300~32,000)	4,409~70,547 (2,000~32,000)	2.64 (1.2)
2" (50)	4,409~110,231 (2,000~50,000)	7,716~110,231 (3,500~50,000)	4.4 (2)
3" (80)	13,227~308,647 (6,000~140,000)	17,636~308,647 (8,000~140,000)	13.22 (6)
4" (100)	22,046~440,924 (10,000~200,000)	33,069~440,924 (15,000~200,000)	17.63 (8)
6" (150)	55,115~1,102,311 (25,000~500,000)	77,161~1,102,311 (35,000~500,000)	44.09 (20)
8" (200)	110,231~2,204,622 (50,000~1,000,000)	220,462~2,204,622 (100,000~1,000,000)	88.18 (40)
10" (250)	154,323~3,306,933 (70,000~1,500,000)	220,462~3,306,933 (100,000~1,500,000)	132.27 (60)
12" (300)	264,554~5,511,556 (120,000~2,500,000)	374,785~5,511,556 (170,000~2,500,000)	220.46 (100)

#### Accuracy:



This diagram shows typical values. Individual values may be taken from the calibration records supplied with each meter.

#### Repeatability:

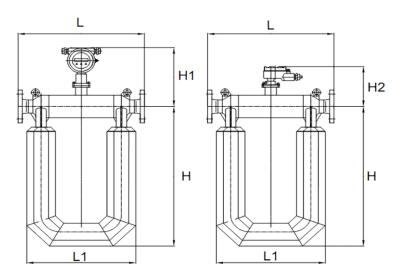
ACCURACY	0.10%	0.20%	0.50%		
REPEATABILITY	±0.05%	±0.1%	±0.25%		

Accuracy is calculated based on the water measurement under the condition of  $+20^{\circ}$ C  $\sim~25^{\circ}$ C and 0.1MPa  $\sim~0.2$ MPa.

#### **Density Measuring:**

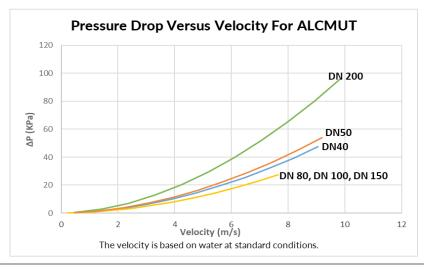
DENSITY RANGE	(0.2~2.0) g/cm <sup>3</sup>
BASIC ERROR	±0.002g/cm³ (Affected by the transducer)
REPEATABILITY	0.001g/cm <sup>3</sup>

# **DIMENSIONS**



-All dimensions in units of inches (mm)-

NOMINAL LINE SIZE	L INCHES (MM)	L1 INCHES (MM)	H INCHES (MM)	H1 INCHES (MM)	H2 INCHES (MM)	WEIGHTS LB (KG)		
1½" (40 mm)	20.47 (520)	18.50 (470)	25.98 (660)	11.02 (280)	8.26 (210)	66.1 (30)		
2" (50 mm)	21.96 (558)	21.65 (550)	27.95 (710)	11.41 (290)	8.66 (220)	88.2 (40)		
3" (80 mm)	30.70 (780)	27.95 (710)	40.94 (1040)	12.59 (320)	9.84 (250)	220.5 (100)		
4" (100 mm)	36.22 (920)	33.85 (860)	44.88 (1140)	13.78 (350)	11.02 (280)	418.8 (190)		
6" (150 mm)	43.30 (1100)	41.34 (1050)	59.84 (1520)	14.96 (380)	12.20 (310)	716.5 (325)		
8" (200 mm)	53.70 (1364)	45.67 (1160)	65.16 (1655)	16.54 (420)	13.78 (350)	1181.7 (536)		
10" (250 mm)	81.49 (2070)	50 (1270)	124 (3150)	20.47 (520)	17.71 (450)	3357.6 (1523)		
12" (300 mm)	CONTACT FACTORY FOR FURTHER INFORMATION							



# ALCM-UT

# Coriolis Mass Flowmeter Model ALCM Series

TYPE OF FLUID

**FULL-SCALE FLOW RATE** 

LINE SIZE

PROCESS PRESSURE & TEMPERATURE

PRESSURE DROP

TYPE OF ELECTRONICS POWER REQUIREMENTS

Please provide the name of your fluid, including operating density and viscosity

Please provide the max and min flow rate, normal flow rate also

Please provide the line size and connection type

We will calibrate your flow meter as close to your operating conditions as possible

Please indicate the maximum allowable pressure drop

Please specify output and installation type (wall mount, panel mount, etc.)

Please specify AC or DC power supply

#### ALCM-UT SERIES

#### EXAMPLE 1: ALCM-UT-25F-5-1-1-CYS-NX-DC-NN

EXAMPLE 1: ALCM-UT-25F-5-1-1-CYS-NX-DC-NN											
ALCM-UT	**	**	**	**	**	**	**	**		DESCRIPTION	
1½" (40 mm) 2,866~70,547 Lb/hr (1,300~32,000) kg/hr	40										
2" (50 mm) 4,409~110,231 Lb/hr (2,500 - 50,000) kg/hr)	50										
3" (80 mm) 13,227~308,647 Lb/hr (6,000 - 140,000 kg/hr)	80									Nominal	
4" (100 mm) 22,046~440,924 Lb/hr (10k- 200k kg/hr) 100								Line Size			
6" (150 mm) 55,116~1,102,311 Lb/hr (25K~500k kg/hr)	150										
8" (200 mm) 110,231~2,204,623 Lb/hr (50K-1000k kg/hr)	200										
10" (250 mm) 154,323~3,306,933 Lb/hr (70K-1.5 million kg/hr)	250										
12" (300 mm) 264,554~5,511,556 Lb/hr (120K-2.5 million kg/hr)	300										
150# ANSI Flange		F									
300# ANSI Flange F3										Process Connections	
Other		0								Connections	
0.1%			1								
0.2%									Accuracy		
0.5%			5								
-58 to 257°F (-50 to 125°C) max - Standard								_			
-58 to 392°F (-50 to 200°C) – Remote display only									Temperature Rating		
-58 to 662°F (-50 to 350°C) – Remote display only				3						Rating	
232 psig (1.6 MPa) - Standard					1						
362 psig (2.5 MPa)					2					Pressure	
580 psig (4.0 MPa)					3					Rating	
928 psig (6.4 MPa)					4						
TSY Compact Version - surface touch control, display, 4-20mA, RS-	485					CYS					
TSY Compact Version - surface touch control, display, 4-20mA, RS-	485, H <i>A</i>	ART				СҮН					
TSY Remote Version - surface touch control, display, 4-20mA, RS485 RYS								Transmitter			
TSY Remote Version - surface touch control, display, 4-20mA, RS485, HART  RYH											
Non-Explosion					NX						
Exdib II CT~3T6 for transducers, Exd[ib] II CT6 transmitter (for remote)					XI			Approval			
Exdib II CT4~T6 (for compact)						XD			_		
85-260 V <sub>AC</sub> , 50/60Hz						AC		Power			
24 V <sub>DC</sub>							Supply				
Standard SS #316L measuring tube NN											
Extra signal cable for remote type transmitters (per meter length)							CAB	Options			
Heat jacket							НЈ	1			

